NEW YORK STATE THRUWAY AUTHORITY DEPARTMENT OF ENGINEERING

ALBANY, NY JANUARY 3, 2024

AMENDMENT NO. 1 TO

CONTRACT TAA 24-6B D214960 SCOUR REPAIRS AT VARIOUS BRIDGES, MP 165.10, MP 171.31, MP 174.71, MP 179.76, AND MP 185.93 IN THE ALBANY DIVISION OF THE NEW YORK STATE THRUWAY IN SCHENECTADY AND MONTGOMERY COUNTIES

IN THE LETTING OF

JANUARY 10, 2024

NOTE: This amendment shall be attached to and become a part of the Proposal for Contract TAA 24-6B

PROPOSAL

1. CHANGE the estimated quantity for the following Item:

Contract Proposal Page	<u>Item No.</u>	<u>Description</u>	<u>Unit</u>	Initial Estimated Quantity	Revised Estimated Quantity
135	620.01500825	Stone Filling, Class VIII (By Weight)	TON	3,327	3,190

The Bidder shall **CROSS OUT** the estimated quantity shown for these items in the Contract Proposal, **WRITE IN** the revised estimated quantity, and submit its bid based on the noted changes. If the Bidder fails to make these changes, the Authority will do so and adjust the BID AMOUNT for the items and TOTAL BID accordingly.

PLANS

- **2. REVISE** Drawing Number AB-01, Sheet 2 of 31, in the Drawing Index Table cross out the description "Stream Protection Details" for Drawing No. SD-01 and **REPLACE** it with "Typical Details".
- 3. <u>REVISE</u> Drawing Number GN-01, Sheet 5 of 31, in the <u>WORK TO BE DONE</u>: description for each of the five sites, <u>ADD</u> task "2. PERFORM FIELD SURVEY." and renumber the remaining entries, accordingly.
- **4.** <u>**DELETE**</u> Drawing Number ST1-04, Sheet 11 of 31 and <u>**REPLACE**</u> with the attached new Drawing Number ST1-04-A1, Sheet 11-A1 of 31.
 - Revised work limits so excavation is outside of streambed.
 - Revised numbering of work locations.
 - Revised quantities of excavation and trench and culvert excavation.
- **5.** <u>**DELETE**</u> Drawing Number ST1-05, Sheet 12 of 31 and <u>**REPLACE**</u> with the attached new Drawing Number ST1-05-A1, Sheet 12-A1 of 31.
 - Revised work limits to indicate no new stone in streambed.
 - Revised numbering of work locations.
 - Revised quantities of heavy stone and bedding material.
- **6.** <u>**DELETE**</u> Drawing Number ST1-06, Sheet 13 of 31 and <u>**REPLACE**</u> with the attached new Drawing Number ST1-06-A1, Sheet 13-A1 of 31.
 - Revised sections B-B, C-C, E-E and F-F to indicate existing soil and native cobbles in streambed are to remain.
- 7. **REVISE** Drawing Number ST2-01, Sheet 14 of 31 by adding a note and callout (leader line) where the existing Fiber Optic Line runs parallel to the existing guide rail along the Westbound I-90 above the Langley Road underpass, and just south of the proposed Construction Entrance. This note is to read: "TWO (2) TEST PIT EXCAVATIONS (ITEM 206.05) ARE ASSUMED AT THIS SITE TO VERIFY LOCATION OF BURIED F.O. LINE WITHIN LIMITS OF WORK. ACTUAL LOCATION AND NUMBER OF TEST PITS SHALL BE AOBE."
- **8. REVISE** Drawing Number ST2-04, Sheet 17 of 31 by replacing the reference to "VOLUME (CY)" in the Stream Repair Table under Item 620.0150XX25 with "WEIGHT (TON)", instead.
- 9. **REVISE** Drawing Number ST3-01, Sheet 19 of 31 by adding a note and callout (leader line) near the middle of the proposed temporary haul road where the existing Fiber Optic Line is shown intersecting with it. This note is to read: "TWO (2) TEST PIT EXCAVATIONS (ITEM 206.05) ARE ASSUMED AT THIS SITE TO VERIFY LOCATION OF BURIED F.O. LINE WITHIN LIMITS OF WORK. ACTUAL LOCATION AND NUMBER OF TEST PITS SHALL BE AOBE."
- 10. <u>REVISE</u> Drawing Number ST4-02, Sheet 25 of 31 by adding a note and callout (leader line) near the end of the proposed Waterway Diversion and Temporary Turbidity Curtain as shown on the Westbound side of I-90 where the existing Fiber Optic Line is shown running parallel and adjacent to the existing Highway Boundary and just north of the payment lines for Trench and Culvert Excavation. This note is to read: "TWO (2) TEST PIT EXCAVATIONS (ITEM 206.05) ARE ASSUMED AT THIS SITE TO VERIFY LOCATION OF BURIED F.O. LINE WITHIN LIMITS OF WORK. ACTUAL LOCATION AND NUMBER OF TEST PITS SHALL BE AOBE.".

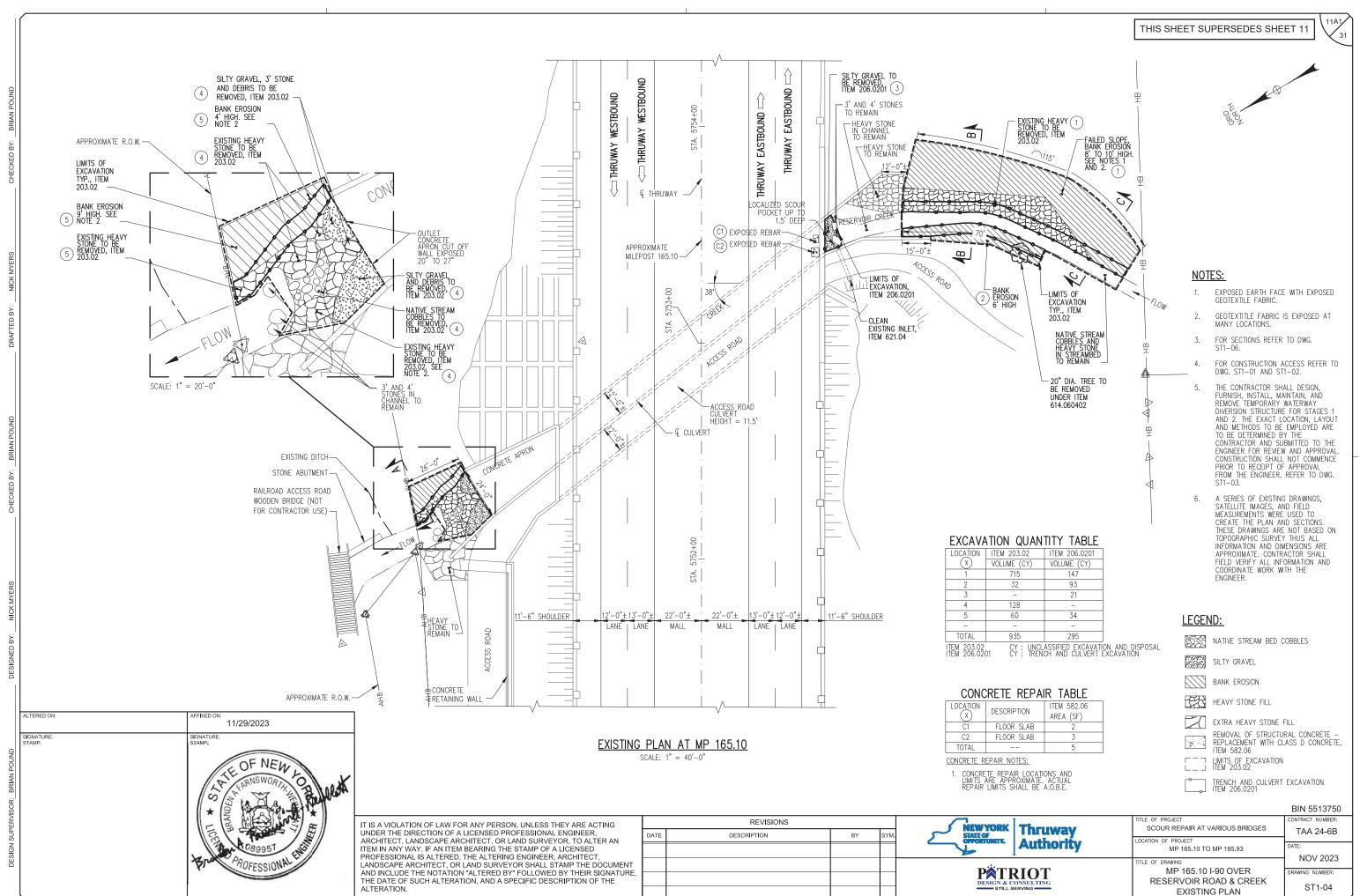
PLANS (CONT'D)

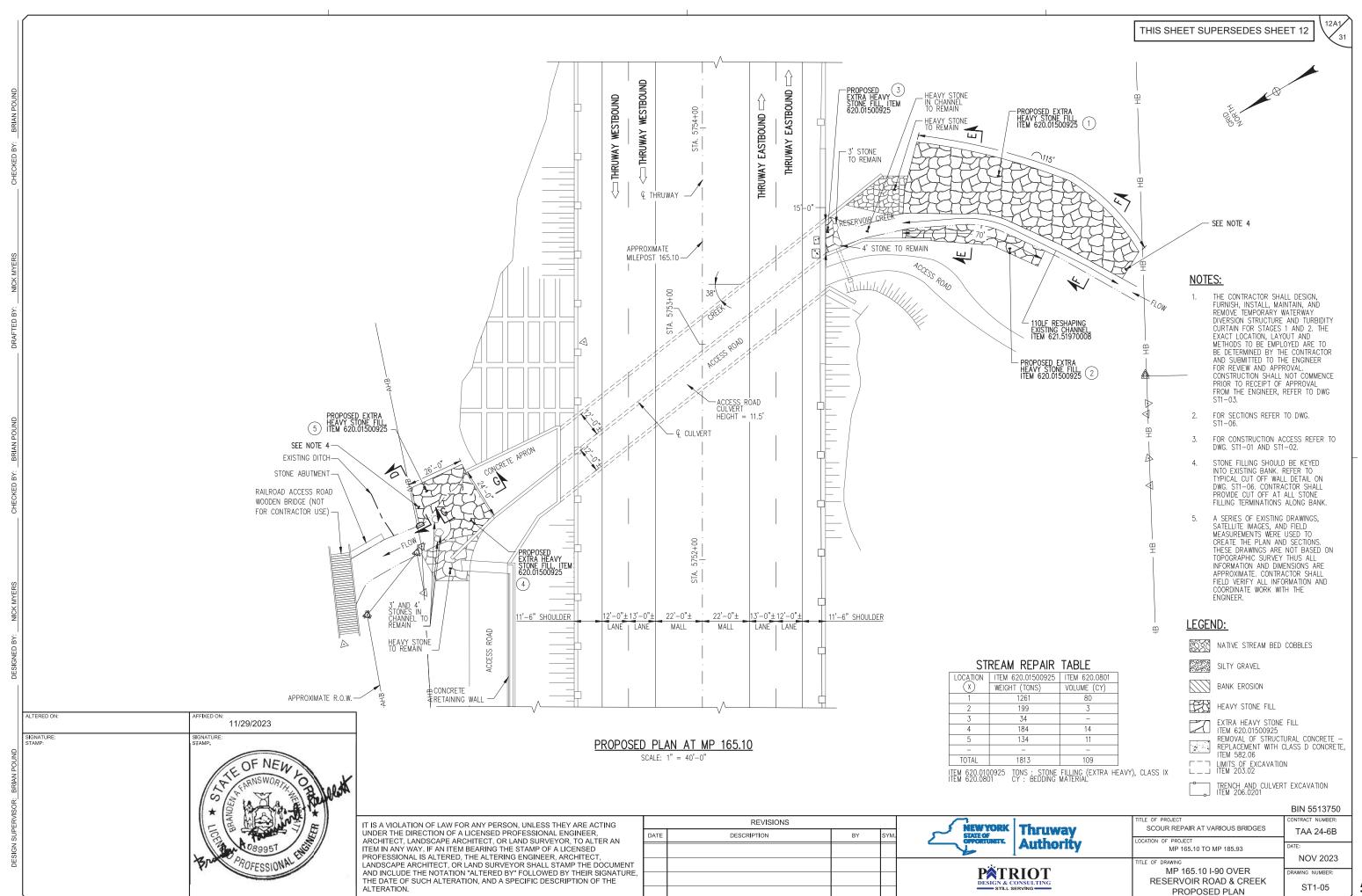
- **11. REVISE** Drawing Number ST4-03, Sheet 26 of 31 by replacing the reference to "VOLUME (CY)" in the Stream Repair Table under Item 620.0150XX25 with "WEIGHT (TON)", instead.
- **12.** <u>**DELETE**</u> Drawing Number SD-01, Sheet 30 of 31 and <u>**REPLACE**</u> with the attached new Drawing Number SD-01-A1, Sheet 30-A1 of 31.
 - · Added concrete washout details and notes, and
 - Revised the Title of Drawing from "STREAM PROTECTION DETAILS" to "TYPICAL DETAILS".

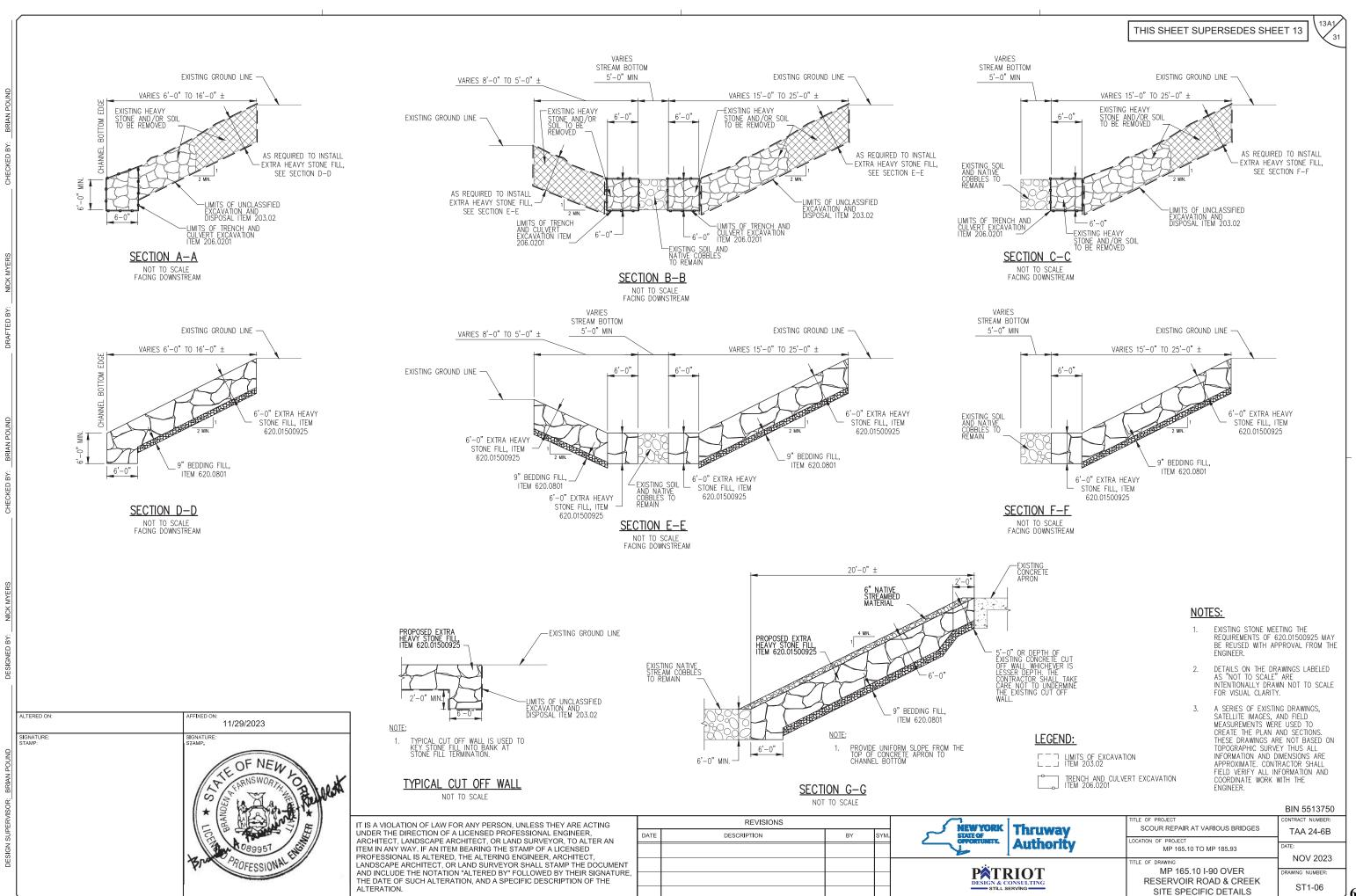
The Bidder <u>MUST</u> complete Page <u>150</u> of the Proposal acknowledging receipt of this amendment. If the Bidder fails to complete the "Amendment Acknowledgement" sheet, his bid could be declared informal thereby delaying award of the contract.

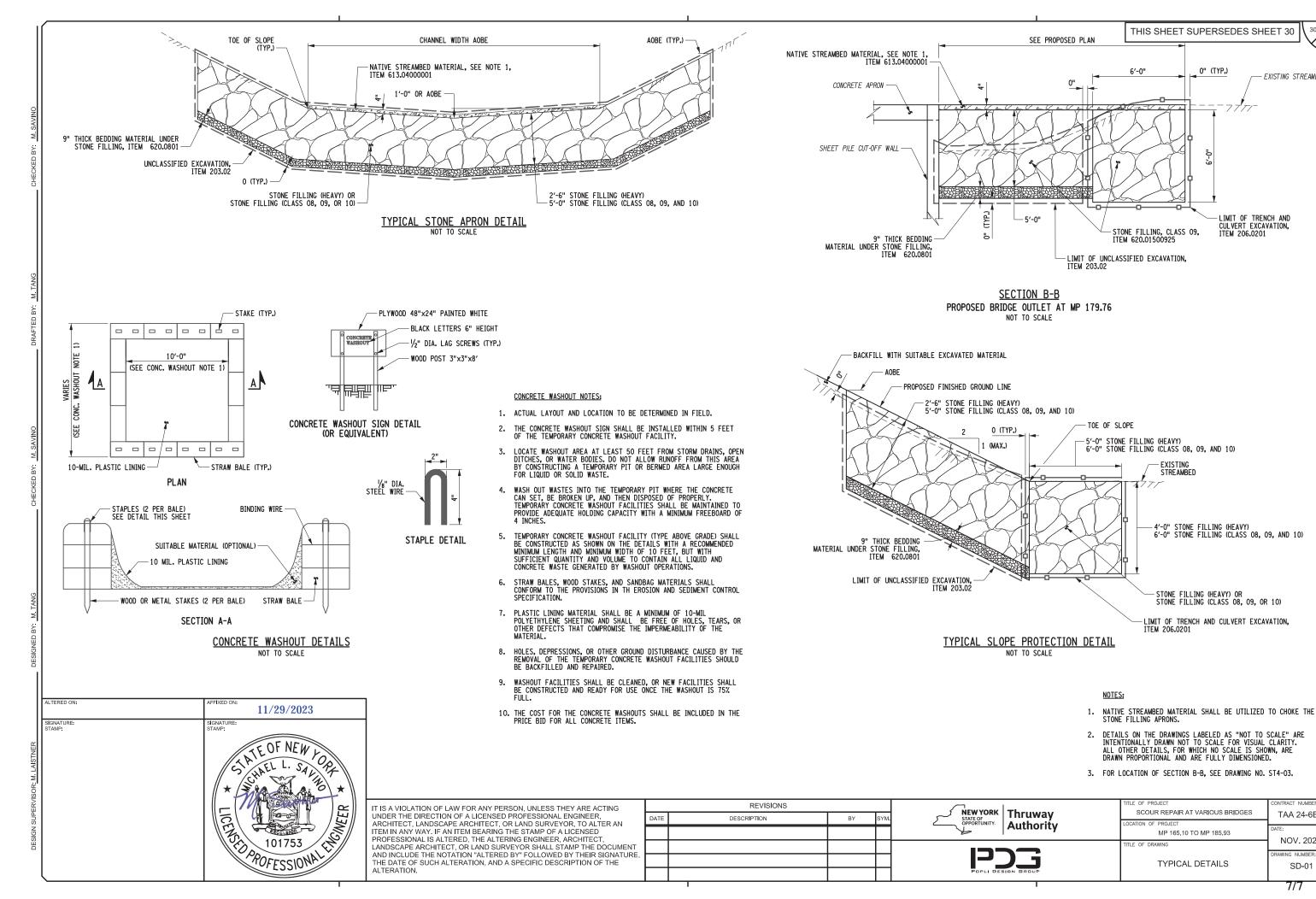
PLEASE BE GOVERNED ACCORDINGLY WHEN SUBMITTING BIDS.

Richard W. Lee, P.E. Chief Engineer









TAA 24-6B

NOV. 2023

SD-01

- EXISTING STREAMBED